Maintenance	7,461
Engineering	5,026
Support Operations	1,813
Motor Vehicle Registration and Title	498
Other personnel	588
Total employees	15,386
Seasonal and temporary	180

Sources and Qualifications to Figures

Road System

Centerline miles: Transportation Planning Division, Road Mileage Summary report dated 5/5/88 and adjusted to include "other maintained mileage."

Federal Aid Metropolitan included in State Highways Bridges: Transportation Planning Division Bridge File as of 5/5/88. Bridges as defined in Title 23, Code of Federal Regulations, Part 650, and AASHTO Highway Definitions Manual. Excludes 211bridges for which street/other road classification is unclear.

Maintenance

Budget: Presentation to Road Hands by Henry Thomason, 3/23/88

Tourism

Bureau visitors: Travel and Information Division travel services section, 6/88 Mail inquiries: Travel and Information Division mailing operations, 6/88 Texas Highways: Travel and Information Division Texas Highways administration, 6/10/88

Antilitter

Reduction: Institute for Applied Research, 1987 Air time: GSD&M Advertising, through 2/29/88 Adopt-a-Highway: Safety and Maintenance Operations, 6/8/88 Trash Off: GSD&M Advertising, 5/88

Vehicles

Number registered: Division of Motor Vehicles accounting section, as of 5/31/88 ADT and vehicle miles: Transportation Planning Division, 4/15/88. Estimates for 1987 will be confirmed in August

Contracts

Miles under construction: Construction Division, report of 6/17/88

Active contracts: Construction Division Report, 6/10/88 Letting: Construction Division, Letting Summary 6/88. Includes engineering, contingencies, and miscellaneous costs Maintenance: Safety and Maintenance Operations log of contracts awarded and routine contracts minute order, 5/2/88 Landscaping: Safety and Maintenance Operations landscape section, report current through 6/30/88

Sources and Qualifications, continued

Bridge Replacement and Rehabilitation Program: Bridge Division, 6/1/88

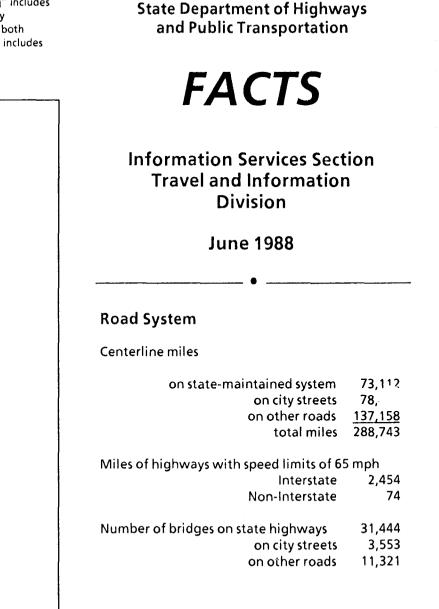
Construction recapitulation table from Construction Division Construction Report, 6/10/88

Employees:

Human Resources Division, full time equivalents and current employee count reports 6/16/88 for May. "Engineering" includes personnel in construction management and preliminary construction and engineering."Maintenance" includes both management and workers. "Seasonal and temporary" includes part time, full time, and retiree temporaries

Notes

For further information contact Gina McAskill 512/463-8611 (Tex-An 255-8611)



Maintenance

Current budget Maintenance work Preventive maintenance allocation Maintenance management	\$ 140,000,000 \$ 16,800,000
Total budget	

Tourism

Tourist bureau visitors, May	284,736
CYTD	1,374,624
Tc .sm inquiries fulfilled by mail	
general, FYTD	50,995
Department of Commerce ads, FYTD	199,760
Texas Highways magazine	
April issue, print run	402,543

Antilitter

Reduction in roadside litter, August 1985 to August 1987
"Don't Mess with Texas" Amount spent on air time, 1985-1988 \$ 3,483,549 Value of free air time \$ 21,113,654
Adopt-a-Highway
Volunteer groups
Miles adopted
Great Texas Trash Off, April 23
Groups participating 1,289
Estimated number of people 23,468
Miles cleaned
Gallons of trash collected 1,701,480

FYTD: Fiscal year to date CYTD: Calendar year to date

"To date" is 5/31/88 unless otherwise noted

Vehicles

Vehicles registered in Texas, calendar 1987 CYTD, 1988	
	e system, 1986
	1985144,062,144,9201986148,116,188,6051987151,221,000,000

Contracts

Miles under construction contract	
Letting, FYTD: federal funds\$ 59State funds\$ 1,10Other funds (cities, counties, firms, utilities, etc.)\$ 3	8,125,183
Total \$ 1,73	7,749,374
Routine maintenance: April 5 through May 2	
Landscaping contracts, CYTD	. 31,911
Bridges let to contract, 1979-FY 1987 272 = \$6 1988 FYTD 30 = \$	6,237,000

Construction Recapitulation

June 10, 1988

District	Contracts	Amount Under Contract	Percent Complete	District	Contracts	Amount Under Contract	Percent Complete
Paris	29	56,714,545.13	64.95%	Austin	60	246,067,241.15	53.29%
Fort Worth	80	394,033,777.96	68.92%	San Antonio	110	397,284,203.69	64.20%
Wichita Falls	57	86,693,701.38	41.85%	Corpus Christi	56	223,693,762.40	44.51%
Amarillo	41	54,985,807.73	30.32%	Bryan	44	98,511,225.76	58.25%
Lubbock	22	135,210,286.37	53.33%	Dallas	83	439,623,517.72	61.95%
Odessa	29	44,259,764.70	46.53%	Atlanta	46	93,830,632.10	56.99%
San Angelo	18	41,605,302.97	49.47%	Beaumont	47	206,189,437.74	71.02%
Abilene	40	53,331,214.67	47.55%	Pharr	37	66,841,301.12	68.36%
Waco	35	54,077,723.23	52.12%	Brownwood	20	20,255,581.21	36.59%
Tyler	25	54,445,243.85	41.00%	El Paso	21	115,346,816.99	56.89%
Lufkin	56	61,677,874.61	66.29%	Childress	12	30,484,078.96	34.75%
Houston	191	1,347,146,871.41	60.20%	Current Transla	4 4 0 0	A 440 205 262 47	F0 750/
Yoakum	40	88,070,449.62	50.08%	Grand Totals	1,199	\$4,410,385,362.47	58.75%

Maintenance	7,431
Engineering	5,050
Support Operations	1,811
Motor Vehicle Registration and Title	497
Other personnel	585
Total employees	15,374
Seasonal and temporary	88

Sources and Qualifications to Figures

Road System

Highway miles: Transportation Planning Division Road Mileage Summary as of 9/30/88. Includes Interstate frontage roads. Federal Aid Metropolitan included in State Highways Bridges: Transportation Planning Division Bridge File as of 11/17/88. Bridges as defined in Title 23, Code of Federal Regulations, Part 650, and AASHTO Highway Definitions Manual. Excludes 257 bridges for which street/other road classification is unclear.

Budgets

Safety and Maintenance Operations, 8/26/88; Highway Design Division 11/29/88

Tourism

Bureau visitors: Travel and Information Division travel services section, 11/88 Mail inquiries: Travel and Information Division mailing

operations, 11/88 Texas Highways: Travel and Information Division Texas

Highways administration, 11/21/88

Antilitter

Reduction: Institute for Applied Research, 8/88 Adopt-a-Highway: Safety and Maintenance Operations , 11/88; Travel and Information Division, 11/88

Jobs

Federal Highway Administration, 1986

Vehicles

Number registered: Division of Motor Vehicles accounting section, 11/30/88 ADT and vehicle miles: Transportation Planning Division 1987 Travel Tables

Contracts

Miles under construction and active contracts: Construction Division, report of 12/7/88 Letting: Construction Division, Letting Summary 11/88. Includes engineering, contingencies, and miscellaneous costs Maintenance: Safety and Maintenance Operations log of contracts, 12/13/88

Landscaping: Safety and Maintenance Operations landscape section, report current through 12/30/88

Sources and Qualifications, continued

Bridge Replacement and Rehabilitation Program: Bridge Division, 12/2/88

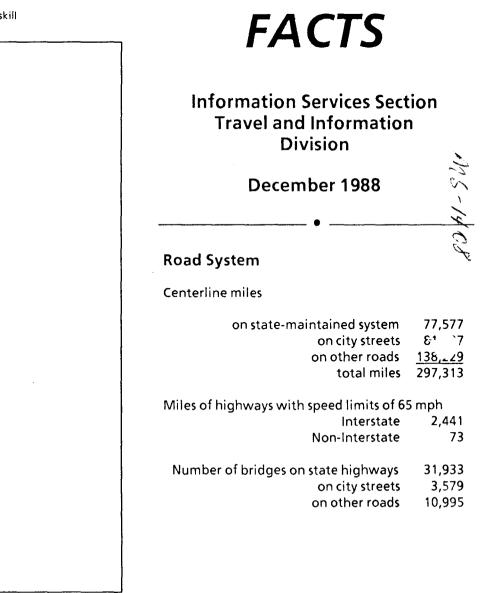
Construction recapitulation table from Construction Division Construction Report, 11/1/88

Employees:

Human Resources Division, employee level reports 11/14/88 for October. "Engineering" includes personnel in construction management and preliminary construction and engineering."Maintenance" includes both management and workers. "Seasonal and temporary" includes part time, full time, and retiree temporaries.

Notes

For further information contact Gina McAskill 512/463-8611 (Tex-An 255-8611)





State Department of Highways and Public Transportation

FY 1989		
Maintenance work budget	\$	412,345,210
Preventive Maintenance Program		
allocation, adjusted	\$	162,474,755
Maintenance management		
budget	\$	15,552 ,9 75
Ferries and tunnel operations	\$	15,339,373
Highway construction target		
budget	\$ '	1,447,000,000

Tourism

Tc and t bureau visitors, November	241,800 3,088,917
Tourism inquiries fulfilled by mail, CYTD general Department of Commerce ads	79,251 346,599
Texas Highways magazine December issue, gross print run Magazines printed, CY 1988	406,400 4,824,517

Antilitter

Reduction in total roadside litter,

August 1985 to August 1988	5 8.6 %
Reduction in beverage container litter	70.9%
A t-a-Highway	
Volunteer groups	3,070
Miles adopted	6,401
Number of other states	
now with similar programs	18

Number of on-site jobs created for every \$10 million spent on highway contruction: 110 Number of supply industry jobs created: 127

FYTD: Fiscal year to date CYTD: Calendar year to date "To date" is 11/30/88 unless otherwise noted

Vehicles

Vehicles registered in Texas, calendar 1987 CYTD, 1988	
Average daily vehicle miles traveled on state system, 1987 on all systems, 1987	
Total vehicle miles traveled on state highways, 1987 104 all systems, 1987 151	

Contracts

Miles under construction contract, 12/7/88 Active construction contracts, 12/7/88	
Letting, FY 1989 through November: Federal funds State funds Other funds (cities, firms, utilities, etc.)	\$ 128,507,644
Total	\$ 333,493,853
Routine maintenance, FY to 12/13 3'	12 = \$17,600,669
Landscaping contracts, CYTD Trees, shrubs, and groundcover planted, CYTD Acres of wildflowers planted CYTD Off-State System Bridge Replacement and Rehabilitation Program Bridges let to contract, 1979-FY 1988	

Construction Recapitulation

November 1, 1988

District	Contracts	Amount Under Contract	Percent Complete	District	Contracts	Amount Under Contract	Percent Complete
Paris	21	31,397,785.68	50.63%	Austin	39	222,000,839.63	67.53%
Fort Worth	61	363,771,752.81	68.63%	San Antonio	53	279,350,866.46	65.84%
Wichita Falls	26	67,373,070.56	66.18%	Corpus Christi	40	185,542,638.53	50.04%
Amarillo	34	43,804,998.77	68.79%	Bryan	27	68,820,494.14	77.92%
Lubbock	25	131,104,104.69	37.11%	Dallas	57	359,165,269.21	73.62%
Odessa	20	30,005,944.96	79.76%	Atlanta	33	68,413,526.65	61.47%
San Angelo	10	17,534,773.21	57.74%	Beaumont	36	172,394,186.33	59.09%
Abilene	29	38,582,418.09	80.03%	Pharr	31	52,010,123.68	61.79%
Waco	26	49,123,312.56	64.12%	Brownwood	13	12,246,790.33	53.88%
Tyler	26	68,676,707.92	46.08%	El Paso	18	105,857,053.04	61.17%
Lufkin	36	41,217,720.82	76.10%	Childress	9	19,545,849.73	50.46%
Houston	173	1,358,733,148.25	56.18%	Constant Taxada		62 OFF 274 500 25	64.220/
Yoakum	32	68,601,212.20	73.50%	Grand Totals	875	\$3,855,274,588.25	61.32%

Maintenance	7,404
Engineering	5,100
Support Operations	1,797
Motor Vehicle Registration and Title	502
Other personnel	591
Total employees	15,394
Seasonal and temporary	1,585

Sources and Qualifications to Figures

Road System

Highway miles: Transportation Planning Division Road Mileage Summary as of 3/31/89. Includes Interstate frontage roads. Federal Aid Metropolitan included in State Highways Bridges: Transportation Planning Division Bridge File as of 5/25/89. Bridges as defined in Title 23. Code of Federal Regulations, Part 650, and AASHTO Highway Definitions Manual. Excludes 245 bridges for which street/other road classification is unclear.

Budaets

Safety and Maintenance Operations, 8/26/88: Highway Design Division 11/29/88.

Tourism

Bureau visitors: Travel and Information Division travel services section, 5/89.

Mail inquiries: Travel and Information Division mailing operations, 5/89.

Texas Highways: Travel and Information Division Texas Highways administration, 6/12/89.

Antilitter

Reduction: Institute for Applied Research, 8/88 Adopt-a-Highway: Safety and Maintenance Operations, 6/9/89.

Highway Volumes

Transportation Planning Division, 1987 AADT maps. "ADT" is "average daily traffic."

Vehicles

Number registered: Division of Motor Vehicles accounting section, 6/2/89

ADT and vehicle miles: Transportation Planning Division 1987 Travel Tables.

Contracts

Miles under construction and active contracts: Construction **Division reports**

Letting: Construction Division, Letting Summary 6/89. Includes engineering, contingencies, and miscellaneous costs Maintenance: Safety and Maintenance Operations log of contracts, 6/1/89

Landscaping: Safety and Maintenance Operations landscape section, report current through 6/30/89.

Sources and Qualifications, continued

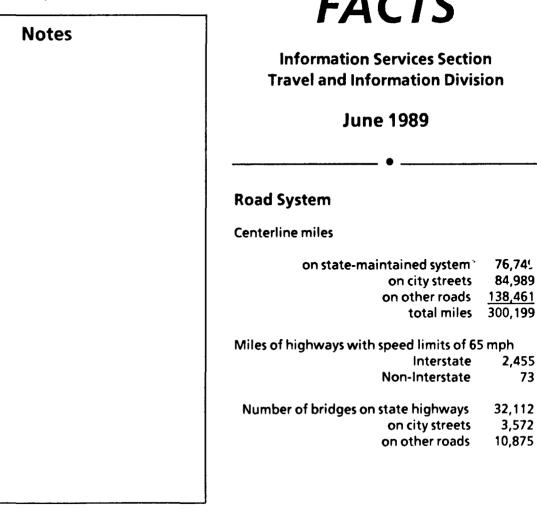
Bridge Replacement and Rehabilitation Program: Bridge Division, 6/2/89

Construction recapitulation table from Construction Division Construction Report, 6/8/89

Employees:

Human Resources Division, employee level reports 6/15/89 for May. "Engineering" includes personnel in construction management and preliminary construction and engineering, "Maintenance" includes both management and workers.

For further information contact Gina McAskill 512/463-8611 (TexAN 255-8611)





State Department of Highways and Public Transportation

POCKET FACTS

73

FY 1989		
Maintenance work budget	\$	412,345,210
Preventive Maintenance Program		
allocation, adjusted	\$	162,474,755
Maintenance management		
budget	\$	15,552,975
Ferries and tunnel operations	\$	15,339,373
Highway construction target		
budget	\$ [•]	1,447,000,000

Tourism

ັວurist bureau visitors, May CYTD	286,095 1,437,714
Tourism inquiries fulfilled by mail, CYTD general Department of Commerce ads	52,146 477,197
Texas Highways magazine June issue, gross print run	435,625

Antilitter

Reduction in total roadside litter, August 1985 to August 1988 Reduction in beverage container litter	58.6% 70.9%
Adopt-a-Highway Jolunteer groups Miles adopted	

Top Texas Highway Volumes

- 1. I-610, West Houston between US 59 and US 90 -231,000 ADT
- 2. I-635, North Dallas west of US 75 223,000 ADT
- 3. I-35E, north of downtown Dallas 218,000 ADT

FYTD: Fiscal year to date CYTD: Calendar year to date "To date" is 5/31/89 unless otherwise noted

hio	:les
	hio

Vehicles registered in Texas, calendar 1988	13,535,565
CYTD, 1989	. 4,896,648
Average daily vehicle miles traveled on state system, 1987	287,000,000
on all systems, 1987	414,000,000
Total vehicle miles traveled on state highways, 1987	805,000,000
all systems, 1987 151,	139,000,000

Contracts

Miles under construction contract, 6/23/89 Active construction contracts, 6/8/89	
Letting, FY 1989 through June: Federal funds State funds Other funds (cities, firms, utilities, etc.)	. \$ 496,317,639
Total	. \$ 1,215,826,711
Routine maintenance, FY to date	860 = \$50,267,866
Landscaping contracts, CYTD Trees, shrubs, and groundcover planted, CYTD Off-State System Bridge Replacement and Rehabilitation Program Bridges let to contract, 1979-FY 1988 FYTD	19,086 306 = \$67,472,000

Construction Recapitulation

June 8, 1989

District	Contracts	Amount Under Contract	Percent Complete	District	Contracts	Amount Under Contract	Percent Complete
Paris	21	36,595,406.23	48.98%	Austin	56	210,872,111.66	75.15%
Fort Worth	52	330,591,278.68	71.14%	San Antonio	55	249,351,610.43	60.57%
Wichita Falls	37	41,435,178.34	49.06%	Corpus Christi	31	163,551,961.14	60.52%
Amarillo	37	47,781,803.11	69.02%	Bryan	24	60,132,375.51	59.58%
Lubbock	36	160,057,195.17	47.08%	Dallas	67	303,085,762.82	61.99%
Odessa	23	21,367,248.19	66.78%	Atianta	36	68,227,369.32	56.99%
San Angelo	14	31,167,368.89	34.19%	Beaumont	31	182,389,641.33	62.25%
Abilene	35	49,684,167.96	69.52%	Pharr	19	39,633,117.62	36.00%
Waco	29	38,883,467.05	49.38%	Brownwood	22	18,969,405.92	56.71%
Tyler	25	64,312,929.45	37.61%	El Paso	20	103,867,003.33	75.11%
Lufkin	30	30,898,109.88	34.86%	Childress	12	25,592,576.25	58.53%
Houston	159	1,347,554,293.44	56.67%	Grand Totals	901	3,674,777,952.07	59.55%
Yoakum	30	48,776,570.35	54.80%				

Maintenance	7,354
Engineering	5,172
Support Operations	1,822
Motor Vehicle Registration and Title	507
Other personnel	608
Total employees	15,463
Seasonal and temporary	76

Sources and Oualifications to Figures

Road System

Centerline miles: Transportation Planning Division Road Mileage Summary as of 9/30/89. Includes Interstate frontage roads. Federal Aid Metropolitan included in State Highways. 65 mph: Transportation Planning Division, 11/29/89.

Bridges: Transportation Planning Division Bridge File as of 11/23/89. Bridges as defined in Title 23. Code of Federal Requlations, Part 650, and AASHTO Highway Definitions Manual. Excludes 229 bridges for which street/other road classification is undear.

Budgets

First three items (Finance Division, 9/14/89) are adjusted appropriations that include salary increases. Other items, Highway Design Division, 9/14/89.

Tourism

Bureau visitors: Travel and Information Division travel services section, 11/89.

Mail inquiries: Travel and Information Division mailing operations, 12/89.

Texas Highways: Travel and Information Division Texas Highways administration, 11/27/89.

Antilitter

Reduction: Institute for Applied Research, 8/89

Adopt-a-Highway: Maintenance and Operations Division, 12/12/89.

Public Transportation Public Transportation Division, 10/4/89

Vehides

Number registered: Division of Motor Vehicles accounting section, 11/30/89.

ADT and vehicle miles: Transportation Planning Division 1988 Travel Tables.

Contracts

Miles under construction: Construction Division report. 12/7/89

Sources and Oualifications. continued

Letting: Construction Division, Letting Summary, 12/89. Includes engineering, contingencies, and miscellaneous costs.

Maintenance: Maintenance and Operations Division log of contracts executed. 12/5/89.


Bridge Replacement and Rehabilitation Program: Bridge Division, 12/4/89

Construction recapitulation table from Construction Division Construction Report, 11/7/89.

Employees:

Human Resources Division, employee level reports 12/8/89, for November, "Engineering" includes personnel in construction management and preliminary construction and engineering. "Maintenance" includes both management and workers.

For further information contact Gina McAskill 512/463-8611 (TexAN 255-8611)





State Department of Highways and Public Transportation

POCKET FACTS

Information Services Section **Travel and Information Division**

December 14, 1989

Road System

Centerline miles

on state-maintained system	76,79
----------------------------	-------

- on city streets 85,113
- 138.546 on other roads
 - total miles 300.455

Miles of highways with speed limits of 65 mph

- Interstate 2.495 Non-Interstate 76
- Number of bridges on state highways 32.297
 - on city streets 3.600
 - on other roads 10.810

FY 1990	
Maintenance work \$	410,149,061
Maintenance management \$	15,910,424
Ferries and tunnel operations \$	12,107,496
Highway construction target budget\$	1,443,000,000
Preventive Maintenance Program allocation, adjusted \$	159,348,485

Tourism

Tourist bureau visitors, November CYTD	236,694 3,170,559
urism inquiries fulfilled by mail, CYTD	
general	96,292
Depart of Commerce ads	765,137
Texas Highways magazine	
January 1990 issue, gross press	
run	447,800

Antilitter

Reduction in total roadside litter, August 1985 to August 1989	64 %
Adopt-a-Highway Volunteer groups Miles adopted.	

r úblic Transportation Facts

FY 90-91 state funds available for Texas	public
transportation:	\$ 8, 831, 085
CY 1988 data for all transit modes:	
Ridership	201,497,042
Vehicle miles	118,589,954
Buses	3,233

FYTD: Fiscal year to date CYTD: Calendar year to date "To date" is 11/31/89 unless otherwise noted

Vehicles			
Vehicles registe	red in Texas, calendar		13,535,565
-	CYTD, 1989		11,774,573
Average daily v	ehicle miles traveled on state system, 1988		282,000,000
2 .	on all systems, 1988		423,000,000
Total vehicle mi	les traveled on state highways, 1988	10	3,221,000,000
	all systems, 1988	15	54,999,000,000
Contracts			
Miles under con	struction contract, 12/7/89	• • • • •	2,52
Letting, FYTD:	Federal funds (to be reimbursed to the state)	\$	234,033,608
	State funds.	\$	208,406,985
	Other funds (cities, firms, utilities, etc.)	<u>\$</u>	7,033,252
	Total	\$	449,473,845
Routine mainte	nance contracts, FY through 12/5	= \$	38,873,706
Off-State System	n Bridge Replacement and Rehabilitation Program		
	Bridges let to contract, FYTD 40 =	= \$	5,878,000

Construction Recapitulation

November 7, 1989

District	Contracts	Amount Under Contract	Percent Complete	District	Contracts		Amount Under Contract	Percent Complete
Paris	23	\$ 33,766,740.35	63.43%	Austin	54	\$	188,347,058.67	76.33%
Fort Worth	46	232,372,192.41	63.21%	San Antonio	71	:	283,700,544.22	54.32%
Wichita Falls	33	38,473,605.52	60.95%	Corpus Christi	28		132,835,535.27	61.68%
Amarillo	29	21,267,841.44	63.03%	Bryan	21		54,637,554.98	72.60%
Lubbock	23	158,633,191.32	52.04%	Dallas	72	:	359, 129, 473.33	61.43%
Odessa	19	13,235,767.07	68.21%	Atlanta	24		45,966,065.42	56.20%
San Angelo	18	31,958,122.82	57.75%	Beaumont	36	:	217,362,621.82	56.11%
Abilene	25	20,953,416.24	73.00%	Pharr	19		34,998,107.65	50. 60%
Waco	27	38,785,847.01	61.60%	Brownwood	15		9,158,798.90	55.56%
Tyler	26	69,195,545.94	41.89%	El Paso	17		85,169,861.32	88.34%
Lufkin	32	28,322,509.47	44.08%	Childress	_11		20,653,260.10	75.24%
Houston	154	1,449,714,587.74	56.16%					
Yoakum	28	52,110,836.86	52.55%	Grand Totals	851	\$3,6	62 0,749,08 5.87	59.07%

Maintenance	-
Support Operations	
Motor Vehicle Registration and Title	503
Other personnel	608
Total employees	
Seasonal and temporary	. 68

Sources and Oualifications

Road System

Centerline miles: Transportation Planning Division Road Mileage Summary as of 12/31/89. Includes Interstate frontage roads. Federal Aid Metropolitan included in State Highways. 65 mph: Transportation Planning Division, 3/13/90.

Bridges: Transportation Planning Division Bridge File as of 2/22/90. Bridges as defined in Title 23. Code of Federal Regulations, Part 650, and AASHTO Highway Definitions Manual. Excludes 231 bridges for which street/other road classification is unclear.

Budgets

First three items (Finance Division, 9/14/89) are adjusted appropriations that include salary increases. Other items. Highway Design Division, 9/14/89,

Tourism

Bureau visitors: Travel and Information Division travel services section, 2/90

Mail inquiries: Travel and Information Division mailing operations, 3/89.

Texas Highways: Travel and Information Division Texas Highways administration, 3/8/90.

Antilitter

Reduction: Institute for Applied Research, 8/89

Adopt-a-Highway: Maintenance and Operations Division, 3/14/90.

Public Transportation Public Transportation Division, 10/4/89

Vehicles

Number registered: Division of Motor Vehicles accounting section, 3/6/90.

ADT and vehicle miles: Transportation Planning Division 1988 Travel Tables.

Contracts

Miles under construction: Construction Division report, 3/16/90.

Sources and Qualifications, continued

Letting: Construction Division, Letting Summary, 2/90. Includes engineering, contingencies, and miscellaneous costs.

Maintenance: Maintenance and Operations Division log of contracts executed, 3/16/90.

Bridge Replacement and Rehabilitation Program: Bridge Division. 3/7/90.

Construction recapitulation table from Construction Division Construction Report, 2/8/90

Employees

Human Resources Division, employee level reports 3/16/90, for February, "Engineering" includes personnel in construction management and preliminary construction and engineering. "Maintenance" includes both management and workers.

Notes

For further information contact Gina McAskill 512/463-8611 (TexAN 255-8611)



State Department of Highways and Public Transportation

POCKET **FACTS**

Information Services Section **Travel and Information Division**

March 27, 1990

Road System

Centerline miles

on state-maintained system	7 ና ^ዓ6
on city streets	9 29
on other roads	138,361
total miles	305,276
Miles of highways with speed limits of 65 m	ph
Interstate	2,495
Non-Interstate	76
Number of bridges on state highways	32,368
on city streets	3,672
on other roads	10,781

FY 1990

Maintenance work\$	410,149,061
Maintenance management\$	15,910,424
Ferries and tunnel operations\$	12,107,496
Highway construction target	
budget\$	1,443,000,000
Preventive Maintenance Program	
allocation, adjusted\$	159,348,485

Tourism

Travel information center	
Visitors, February	250,563
`.YTD	. 482,049
Tourism inquiries fulfilled by mail, 1989	
general	105,379
Depart of Commerce ads	777,764
<i>Texas Highway</i> s magazine	
March issue gross press run	425,026

Antilitter

Reduction in total roadside litter, August 1985 to August 1989	64%
Adopt-a-Highway Volunteer groups Miles adopted	

Public Transportation Facts

Y 90-91 state funds available for Texas public ransportation:		
CY 1988 data for all transit mo	odes:	
Ridership		
Vehicle miles		
Buses		

FYTD: Fiscal year to date CYTD: Calendar year to date "To date" is 2/28/90 unless otherwise noted

Vehicles		
Vehicles register	ed in Texas, calendar 1989	13,621,925
-	CYTD, 1990	964,962
Average daily vel	nicle miles traveled on state system, 1988	282,000,000
	on all systems, 1988	423,000,000
Total vehicle mile	es traveled on state highways, 1988	103,221,000,000
	on all systems, 1988	154,999,000,000
Contracts		
Miles under cons	truction contract, 3/16/90	
Letting, FYTD:	Federal funds (to be reimbursed to the state)	. \$ 418,411,873
•	State funds	
	Other funds (cities, firms, utilities, etc.)	. <u>\$ 15,028,308</u>
	Total	. \$ 771,563,717
Routine mainten	ance contracts, FY through 3/16	\$ 52,655,074
Off-State System	Bridge Replacement and Rehabilitation Program	-

Construction Recapitulation

February 8, 1990

District	Contracts	Amount Under Contract	Percent Complete	District	Contracts	Amount Under Contract	Percent Complete
Paris	27	\$ 47,013,553.30	36.77%	Austin	57	\$ 183,071,162.78	75.07%
Fort Worth	44	259,852,091.95	58.25%	San Antonio	71	287,743,643.36	54.97%
Wichita Falls	31	38,839,313.54	63.17%	Corpus Christi	33	150,743,695.65	60.75%
Amarillo	25	21,466,786.92	52.34%	Bryan	19	52,547,344.05	71.90%
Lubbock	26	153,172,157. 8 8	51.24%	Dallas	64	296,602,420.95	59.61%
Odessa	17	12,506,982.13	46.98%	Atlanta	24	45,243,108.84	45.37%
San Angelo	20	35,987,260.60	59.28%	Beaumont	43	200,248,421.14	54.56%
Abilene	22	20,878,126.45	43.03%	Pharr	19	47,631,786.26	34.90%
Waco	26	36,824,700.96	53.41%	Brownwood	21	13,569,881.45	39.18%
Tyler	29	72,949,308.70	45.58%	El Paso	15	56,330,569.48	8 6.71%
Lufkin	34	31,616,700.22	41. 9 5%	Childress	12	17,413,163.24	49.35%
Houston	147	1,372,942,024.54	56.86%				
Yoakum	30	63,303,622.80	46.39%	Grand Totals	856	\$3,518,497,827.19	57.02%

Maintenance	7,256
Engineering	5,221
Support Operations	1,821
Motor Vehicle Registration and Title	505
Other personnel	605
Total employees	15,408
Seasonal and temporary	71

Sources and Oualifications

Road System

Centerline miles: Transportation Planning Division Road Mileage Summary as of 4/30/90. Includes Interstate frontage roads. Federal Aid Metropolitan included in State Highways. 65 mph: Transportation Planning Division, 6/1/90.

Bridges: Transportation Planning Division Bridge File as of 4/11/90. Bridges as defined in Title 23. Code of Federal Regulations, Part 650, and AASHTO Highway Definitions Manual. Excludes 231 bridges for which street/other road classification is unclear.

Budgets

First three items (Finance Division, 9/14/89) are adjusted appropriations that include salary increases. Other items. Highway Design Division, 9/14/89.

Tourism

Bureau visitors: Travel and Information Division travel services section, 5/90.

Mail inquiries: Travel and Information Division mailing operations, 5/90.

Texas Highways: Travel and Information Division Texas Highways administration, 5/29/90.

Antilitter

Trash-Off: Travel and Information Division, 6/7/90.

Adopt-a-Highway: Maintenance and Operations Division, 6/11/90.

Public Transportation Public Transportation Division, 6/7/90.

Vehicles

Number registered: Division of Motor Vehicles accounting section, 6/4/90.

ADT and vehicle miles: Transportation Planning Division 1988 Travel Tables.

Contracts

Miles under construction: Construction Division report, 6/7/90.

Sources and Qualifications, continued

Letting: Construction Division, Letting Summary, 5/90. Includes engineering, contingencies, and miscellaneous costs.

Maintenance: Maintenance and Operations Division log of contracts executed, 6/4/90.


Bridge Replacement and Rehabilitation Program: Bridge Division, 6/1/90.

Construction recapitulation table from Construction Division Construction Report, 5/10/90.

Employees

Human Resources Division, employee level reports 5/17/90, for February, "Engineering" includes personnel in construction management and preliminary construction and engineering. "Maintenance" includes both management and workers.

For further information contact Gina McAskill 512/463-8611 (TexAN 255-8611)





State Department of Highways and Public Transportation

POCKET FACTS

Information Services Section **Travel and Information Division**

June 21, 1990

Road System

Centerline miles

on state-maintained system	76,933
on city streets	9C)
on other roads	138,314
total miles	305,297
highways with speed limits of 65 m	ph
Interstate	2.495

Inter	state 2,495
Non-Inter	state 76

- Number of bridges on state highways 32,364
 - on city streets 3,673
 - on other roads 10,777

FY 1990

111550	
Maintenance work · · · · · · · · · \$	410,149,061
Maintenance management\$	15,910,424
Ferries and tunnel operations \$	12,107, 496
Highway construction target	
budget\$	1,443,000,000
Preventive Maintenance Program	
allocation, adjusted · · · · · · · · · \$	159,348,485

Tourism

Antilitter

Great Texas Trash-Off, 3/31/90	
Volunteers	21,307
Bags of trash collected	41,000
Miles cleaned	2,746
Adopt-a-Highway	
Volunteer groups	3,456
Miles adopted	

Pure Transportation Facts

FY 90-91 state funds available for Texas p	ublic
transportation:	\$ 8,831,085
CY 1989 data for all transit modes:	
Ridership	212,628,963
Vehicle miles	126,670,485
Buses and vans	4,025

FYTD: Fiscal year to date CYTD: Calendar year to date "To date" is 5/31/90 unless otherwise noted

Vehicles

Vehicles registered in Texas, calendar 1989 CYTD, 1990	
Average daily vehicle miles traveled on state system, 1988 on all systems, 1988	
Total vehicle miles traveled on state highways, 1988 on all systems, 1988	103,221,000,000 154,999,000,000

Contracts

Miles under cons	truction contract, 6/7/90	•••	2,384
Letting, FYTD:	Federal funds (to be reimbursed to the state)	\$	631,628,657
	State funds	\$	550, 991,20 9
	Other funds (cities, firms, utilities, etc.)	<u>\$</u>	18,806,784
	Total		
Routine mainten	ance contracts, FY through 5/11 1,064 =	\$	68,588,6 52
Off-State System	Bridge Replacement and Rehabilitation Program		
	Bridges let to contract, FYTD 107 =	\$	17,069,000

Construction Recapitulation

May 10, 1990

District	Contracts	Amount Under Contract	Percent Complete	District	Contracts	Amount Under Contract	Percent Complete
Paris	32	\$ 52,464,505.80	41.25%	Austin	61	\$ 206,892,650.49	69.91%
Fort Worth	53	290,525, 88 2.45	58.48%	San Antonio	67	259,483,429.52	55.62%
Wichita Falls	44	45,223,162.21	62.63%	Corpus Christi	47	154,276,972.88	64.54%
Amarilio	34	22,656,266.20	44.73%	Bryan	32	67,942,506.33	60.70%
Lubbock	32	155, 807,890 .21	56.07%	Dallas	76	369,036,718.28	52.61%
Odessa	26	23,107,917.09	38.48%	Atlanta	43	57,468,049.07	44.41%
San Angelo	21	39,195,356.45	62.68%	Beaumont	47	228,921,172.07	52.83%
Abilene	27	31,486,314.08	39.23%	Pharr	22	54,323,266.27	41.06%
Waco	31	44,536,053.06	55.00%	Brownwood	20	14,780,593.71	41.84%
Tyler	33	76,148,229.74	48.06%	El Paso	19	61,009,940.50	83.24%
Lufkin	34	36,334,542.58	41.96%	Childress	15	18,842,555.22	50.73%
Houston	166	1,379,135,525.45	60.67%		<u> </u>		
Yoakum	34	61,426,070,44	41.48%	Grand Totals	1016	\$3,751,025,570,10	57.61%